

# GHANA STATISTICAL SERVICE (GSS)

Statistics for Development and Progress

Statistical Bulletin

# **CONSUMER PRICE INDEX (CPI)**

**January 2016** 

New series (2012=100)

### Ghana Statistical Service (GSS)

### **Statistical Bulletin**

CONSUMER PRICE INDEX (CPI)

January 2016

New Series (2012=100)

#### For technical enquiries contact:

Ghana Statistical Service (GSS), Head Office **Economic Statistics Directorate** Tel No: +233-302-664382

Email: econsstats@statsghana.gov.gh Date: February 10, 2016

## Consumer Price Index (CPI) for JANUARY 2016

CONTENTS	2
Highlights for January 2016	3
Tables	5
Table 1: Consumer Price Index, January 2015 to January 2016	5
Table 2: Food and non-food inflation, January 2015 to January 2016	6
Table 3: Inflation by COICOP* major groups, January 2016	7
Table 4: Food* Inflation by subgroups, January 2016	8
Table 5: Regional CPI, January 2016	9
Table 6: Regional CPI and change rates, January 2016	10

#### Note:

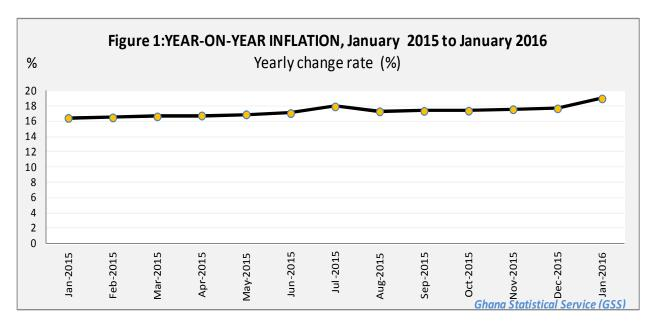
More detailed time series data are contained in the CPI User's guide on the GSS website (www.statsghana.gov.gh)

#### **HIGHLIGHTS FOR JANUARY 2016**

#### Inflation Rate for January 2016 is 19.0%

The Consumer Price Index (CPI) measures the change over time in the general price level of goods and services that households acquire for the purpose of consumption, with reference to the price level in 2012, the base year, which has an index of 100.

The year-on-year inflation rate as measured by the CPI stood at 19.0 percent in January 2016, up by 1.3 percentage points from the 17.7 percent recorded in December 2015, (Figure 1). This rate of inflation for January 2016 is the percentage change in the Consumer Price Index (CPI) over the twelve-month period, from January 2015 to January 2016.



The monthly change rate for January 2016 was 4.6 percent compared to the 1.1 percent recorded for December 2015.

#### Food and non-food inflation for January 2016

The Food and non-alcoholic beverages group recorded a year-on-year inflation rate of 8.2 percent. This is 0.2 percentage point higher than the 8.0 percent recorded for December 2015.

Six subgroups of the food and non-alcoholic beverages group recorded inflation rates higher than the group's average rate of 8.2 percent. These are Coffee, tea and cocoa (11.4%), Mineral water, soft drinks, fruit and vegetable juices (11.3%), Sugar, jam, honey chocolate and confectionery (10.5%), Food products n.e.c (10.5%) and vegetables (9.5%).

The non-food group recorded a year-on-year inflation rate of 25.5 percent in January 2016, compared with the 23.3 percent recorded in December 2015.

Two subgroups of the non-food group recorded year-on-year inflation rates higher than the group's average of 25.5 percent. Housing, water, electricity, gas and other fuels recorded the highest inflation rate of 45.5 percent and followed by Transport with 30.8 percent. Inflation was lowest in the Communication subgroup (13.5%).

#### **Regional differentials**

At the regional level, the year-on-year inflation rate ranged from 14.1 percent in the Upper East Region to 23.1 percent in the Greater Accra Region (Figure 2). Two regions (Ashanti and Greater Accra) recorded inflation rates above the national average of 19.0 percent.

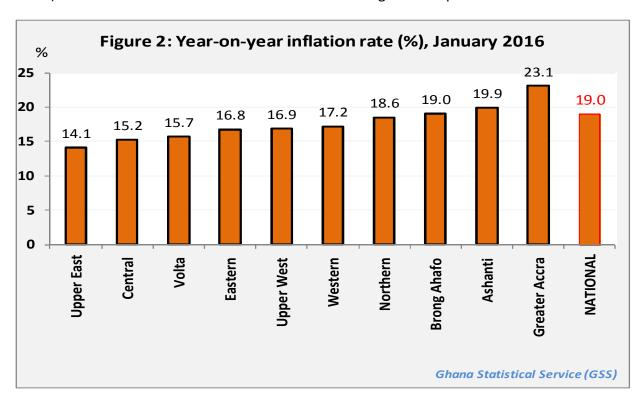


Table 1: Consumer Price Index, January 2015 to January 2016

Year / Month	Year / Month Index 2012 = 100		rate (%)
		Monthly (m/m)	Yearly(y/y)
Jan-2015	141.1	3.4	16.4
Feb-2015	142.8	1.2	16.5
Mar-2015	144.3	1.0	16.6
Apr-2015	146.9	1.8	16.8
May-2015	148.4	1.0	16.9
Jun-2015	151.0	1.8	17.1
Jul-2015	154.5	2.3	17.9
Aug-2015	153.3	-0.7	17.3
Sep-2015	153.1	-0.1	17.4
Oct-2015	157.2	2.7	17.4
Nov-2015	158.9	1.0	17.6
Dec-2015	160.6	1.1	17.7
Jan-2016	168.0	4.6	19.0

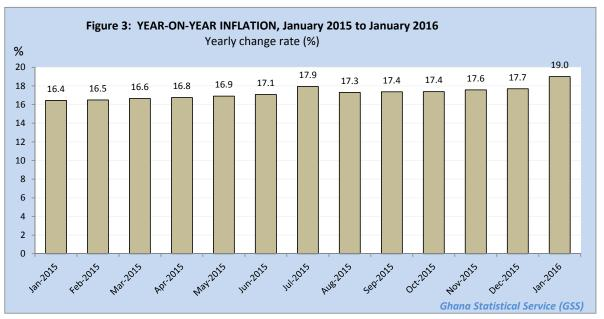


Table 2: Food and non-food inflation, January 2015 to January 2016

series
SELIES.

	Year-on-year inflation (%)			
Year / Month	Food and non- alcoholic beverages		Combined Food and non- food	
Jan-15	6.9	23.0	16.4	
Feb-15	7.0	23.0	16.5	
Mar-15	7.2	23.1	16.6	
Apr-15	7.2	23.2	16.8	
May-15	7.3	23.4	16.9	
Jun-15	7.4	23.6	17.1	
Jul-15	7.6	24.6	17.9	
Aug-15	7.7	23.4	17.3	
Sep-15	7.8	23.2	17.4	
Oct-15	7.8	23.0	17.4	
Nov-15	7.9	23.2	17.6	
Dec-15	8.0	23.3	17.7	
Jan-16	8.2	25.5	19.0	

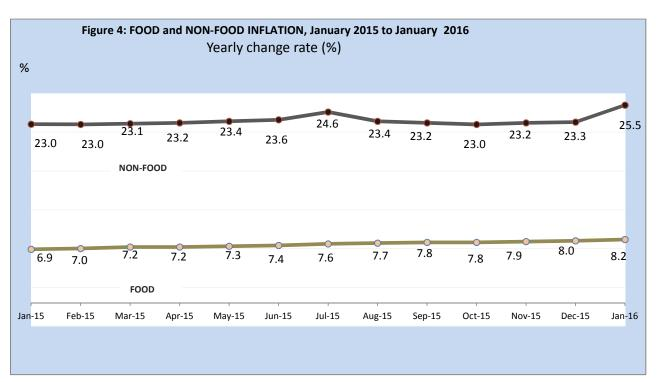


Table 3: Inflation by COICOP\* major groups, January 2016

(new series)		Index 2012=100	Change ra	te (%)
item (COICOP classification)	Weight		Monthly	Yearly
Combined (Food and non-food)	100.0	168.0	4.6	19.0
FOOD AND NON-ALCOHOLIC BEVERAGES	43.9	130.4	5.8	8.2
COMMUNICATION	2.7	133.4	1.1	13.5
HEALTH	2.4	158.2	0.8	15.2
ALCOHOLIC BEVERAGES, TOBACCO AND NARCOTICS	1.7	167.1	1.2	17.5
HOTELS, CAFES AND RESTAURANTS	6.1	158.0	1.9	18.5
MISCELLANEOUS GOODS AND SERVICES	7.1	174.8	0.9	20.0
CLOTHING AND FOOTWEAR	9.0	189.9	1.8	21.4
EDUCATION	3.9	166.7	2.5	22.2
FURNISHINGS, HOUSEHOLD EQUIPMENT AND ROUTINE MAINTENANCE	4.7	182.3	1.4	24.5
RECREATION AND CULTURE	2.6	184.2	1.2	25.0
TRANSPORT	7.3	223.8	3.6	30.8
HOUSING, WATER, ELECTRICITY, GAS AND OTHER FUELS	8.6	286.6	17.7	45.5

<sup>\*</sup> Classification of Individual Consumption by Purpose

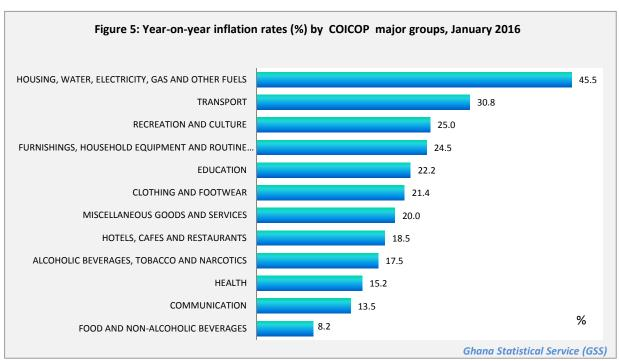


Table 4: Food\* Inflation by subgroups, January 2016

(new series)				
		Index 2012=100	Change	rate (%)
	Weight		Monthly	Yearly
Food and non-alcoholic beverages	43.9	130.4	5.8	8.2
Milk, cheese and eggs	1.8	135.6	4.7	6.6
Cereals and cereal products	10.7	132.0	4.9	7.3
Fish and sea food	9.6	127.6	5.1	7.3
Oils and fats	2.2	126.6	5.3	7.3
Meat and meat products	3.8	140.5	5.8	7.8
Fruits	1.8	121.9	6.4	8.2
Vegetables	9.8	122.2	7.7	9.5
Food products n.e.c.	0.8	137.7	8.2	10.5
Sugar, jam, honey, chocolate and confectionery	1.0	141.7	7.0	10.5
Mineral water, soft drinks, fruit and vegetable juices	1.5	113.9	4.5	11.3
Coffee, tea and cocoa	0.8	144.9	8.4	11.4

<sup>\*</sup> Food and non-alcoholic beverages

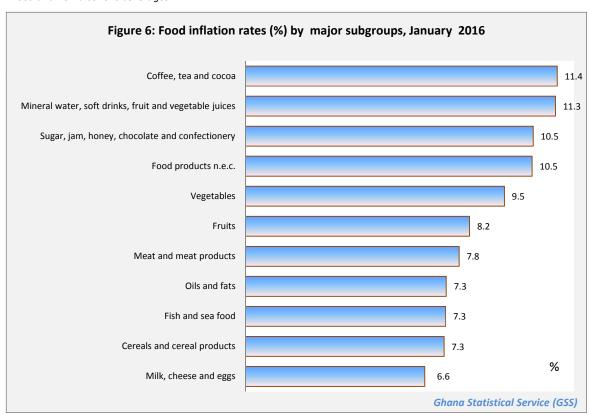


Table 5: Regional CPI, January 2016 (new series)

Region	Index (2012=100)	Month-on- month inflation rate (%)	Year-on-year inflation rate (%)
Upper East Region	147.3	3.9	14.1
Central Region	160.7	3.2	15.2
Volta Region	153.6	3.9	15.7
Eastern Region	159.8	3.8	16.8
Upper West Region	146.7	2.8	16.9
Western Region	163.2	3.6	17.2
Northern Region	158.9	3.2	18.6
Brong Ahafo Region	153.6	4.3	19.0
Ashanti Region	166.5	4.1	19.9
Greater Accra Region	162.5	6.8	23.1
NATIONAL	168.0	4.6	19.0

Figure 7: Regional inflation rates (Year-on-year) -January 2016

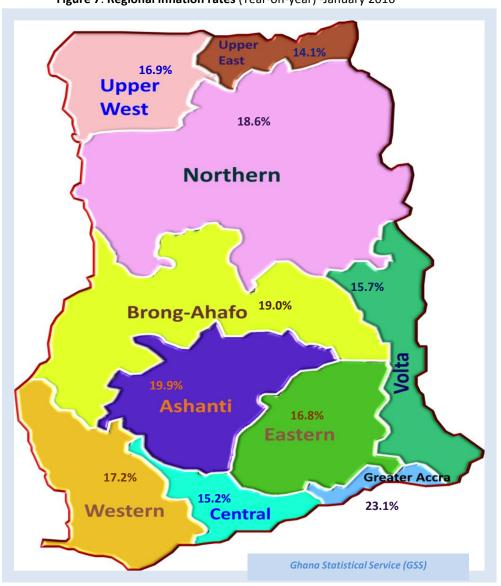


Table 6: Regional CPI and change rates, January 2016

Region         Food and non-alcoholic Beverages         Non-food and	(new series)				
Western Region         127.3         195.8         163.2           Central Region         120.6         196.5         160.7           Greater Accra Region         129.8         183.7         162.5           Eastern Region         120.8         201.3         159.8           Volta Region         122.8         184.6         153.6           Ashanti Region         117.0         197.1         166.5           Brong Ahafo Region         1118.7         181.4         153.6           Northern Region         128.2         186.7         158.9           Upper East Region         107.1         185.4         147.3           Upper West Region         120.5         165.5         146.7           NATIONAL         130.4         197.4         168.0           Month-on-month inflation rate (%)           Western Region         5.6         2.4         3.6           Central Region         5.7         1.8         3.2           Greater Accra Region         5.9         7.3         6.8           Eastern Region         6.4         2.2         3.9           Ashanti Region         6.4         2.2         3.9           Ashanti Reg	Region	non- alcoholic	Non-food		
Central Region         120.6         196.5         160.7           Greater Accra Region         129.8         183.7         162.5           Eastern Region         120.8         201.3         159.8           Volta Region         122.8         184.6         153.6           Ashanti Region         117.0         197.1         166.5           Brong Ahafo Region         118.7         181.4         153.6           Northern Region         128.2         186.7         158.9           Upper East Region         107.1         185.4         147.3           Upper West Region         120.5         165.5         146.7           NATIONAL         130.4         197.4         168.0           Month-on-month inflation rate (%)           Month-on-month inflation rate (%)           Mestern Region         5.6         2.4         3.6           Central Region         5.7         1.8         3.2           Greater Accra Region         5.9         7.3         6.8           Eastern Region         6.3         2.3         3.8           Volta Region         4.4         2.2         3.9           Asha	Index (2	012=100)			
Greater Accra Region         129.8         183.7         162.5           Eastern Region         120.8         201.3         159.8           Volta Region         122.8         184.6         153.6           Ashanti Region         117.0         197.1         166.5           Brong Ahafo Region         118.7         181.4         153.6           Northern Region         128.2         186.7         158.9           Upper East Region         107.1         185.4         147.3           Upper West Region         120.5         165.5         146.7           Martional Inflation rate (%)           Western Region         5.6         2.4         3.6           Central Region         5.7         1.8         3.2           Greater Accra Region         5.9         7.3         6.8           Eastern Region         6.3         2.3         3.8           Volta Region         6.4         2.2         3.9           Ashanti Region         6.0         3.4         4.1           Brong Ahafo Region         4.7         2.3         3.2           Upper West Region         4.8         1.8         2.8 <td< td=""><td>Western Region</td><td>127.3</td><td>195.8</td><td>163.2</td></td<>	Western Region	127.3	195.8	163.2	
Eastern Region	Central Region	120.6	196.5	160.7	
Volta Region         122.8         184.6         153.6           Ashanti Region         117.0         197.1         166.5           Brong Ahafo Region         118.7         181.4         153.6           Northern Region         128.2         186.7         158.9           Upper East Region         107.1         185.4         147.3           Upper West Region         120.5         165.5         146.7           Month-on-month inflation rate (%)           Month-on-month inflation rate (%)           Western Region         5.6         2.4         3.6           Central Region         5.7         1.8         3.2           Greater Accra Region         5.9         7.3         6.8           Eastern Region         6.3         2.3         3.8           Volta Region         6.4         2.2         3.9           Ashanti Region         6.0         3.4         4.1           Brong Ahafo Region         4.7         2.3         3.2           Upper East Region         4.8         1.8         2.8           NATIONAL         5.8         4.0         4.6	Greater Accra Region	129.8	183.7	162.5	
Ashanti Region         117.0         197.1         166.5           Brong Ahafo Region         118.7         181.4         153.6           Northern Region         128.2         186.7         158.9           Upper East Region         107.1         185.4         147.3           Upper West Region         120.5         165.5         146.7           NATIONAL         130.4         197.4         168.0           Month-on-month inflation rate (%)           Western Region         5.6         2.4         3.6           Central Region         5.6         2.4         3.6           Central Region         5.7         1.8         3.2           Greater Accra Region         5.9         7.3         6.8           Eastern Region         6.3         2.3         3.8           Volta Region         6.4         2.2         3.9           Ashanti Region         6.0         3.4         4.1           Brong Ahafo Region         4.7         2.3         3.2           Upper East Region         4.8         1.8         2.8           NATIONAL         5.8	Eastern Region	120.8	201.3	159.8	
Brong Ahafo Region         118.7         481.4         153.6           Northern Region         128.2         186.7         158.9           Upper East Region         107.1         185.4         147.3           Upper West Region         120.5         165.5         146.7           Month-on-month inflation rate (%)           Month-on-month inflation rate (%)           Western Region         5.6         2.4         3.6           Central Region         5.7         1.8         3.2           Greater Accra Region         5.9         7.3         6.8           Eastern Region         6.3         2.3         3.8           Volta Region         6.4         2.2         3.9           Ashanti Region         6.0         3.4         4.1           Brong Ahafo Region         5.4         3.7         4.3           Northern Region         4.7         2.3         3.2           Upper East Region         4.9         3.3         3.9           Upper West Region         8.5         4.0         4.6           Year-on-year inflation rate (%)           Western Region         8.5         23.3         17.2           Centr	Volta Region	122.8	184.6	153.6	
Northern Region         128.2         186.7         158.9           Upper East Region         107.1         185.4         147.3           Upper West Region         120.5         165.5         146.7           Month-on-month inflation rate (%)           Month-on-month inflation rate (%)           Western Region         5.6         2.4         3.6           Central Region         5.7         1.8         3.2           Greater Accra Region         5.9         7.3         6.8           Eastern Region         6.3         2.3         3.8           Volta Region         6.4         2.2         3.9           Ashanti Region         6.0         3.4         4.1           Brong Ahafo Region         5.4         3.7         4.3           Northern Region         4.7         2.3         3.2           Upper West Region         4.8         1.8         2.8           NATIONAL         5.8         4.0         4.6           Year-on-year inflation rate (%)           Western Region         8.5         23.3         17.2           Central Region         8.5         23.3         15.7           Ashanti Region	Ashanti Region	117.0	197.1	166.5	
Upper East Region         107.1         185.4         147.3           Upper West Region         120.5         165.5         146.7           NATIONAL         130.4         197.4         168.0           Month-on-month inflation rate (%)           Western Region         5.6         2.4         3.6           Central Region         5.7         1.8         3.2           Greater Accra Region         5.9         7.3         6.8           Eastern Region         6.3         2.3         3.8           Volta Region         6.4         2.2         3.9           Ashanti Region         6.0         3.4         4.1           Brong Ahafo Region         5.4         3.7         4.3           Northern Region         4.7         2.3         3.2           Upper West Region         4.8         1.8         2.8           NATIONAL         5.8         4.0         4.6           Year-on-year inflation rate (%)           Year-on-year inflation rate (%)           Western Region         8.5         23.3         17.2           Central Region         8.5         23.3         17.2           Central Region	Brong Ahafo Region	118.7	181.4	153.6	
Upper West Region         120.5         165.5         146.7           NATIONAL         130.4         197.4         168.0           Month-on-month inflation rate (%)           Western Region         5.6         2.4         3.6           Central Region         5.7         1.8         3.2           Greater Accra Region         5.9         7.3         6.8           Eastern Region         6.3         2.3         3.8           Volta Region         6.4         2.2         3.9           Ashanti Region         6.0         3.4         4.1           Brong Ahafo Region         5.4         3.7         4.3           Northern Region         4.7         2.3         3.2           Upper East Region         4.8         1.8         2.8           NATIONAL         Year-on-year inflation rate (%)           Western Region         8.5         23.3         17.2           Central Region         8.5         23.3         17.2           Central Region         8.6         31.0         23.1           Eastern Region         8.5         23.0         16.8           Volta Region	Northern Region	128.2	186.7	158.9	
NATIONAL         130.4         197.4         168.0           Western Region         5.6         2.4         3.6           Central Region         5.6         2.4         3.6           Central Region         5.7         1.8         3.2           Greater Accra Region         6.3         2.3         3.8           Volta Region         6.4         2.2         3.9           Ashanti Region         6.0         3.4         4.1           Brong Ahafo Region         5.4         3.7         4.3           Northern Region         4.7         2.3         3.2           Upper East Region         4.8         1.8         2.8           NATIONAL         5.8         4.0         4.6           Year-on-year inflation rate (%)           Western Region         8.5         23.3         17.2           Central Region         8.5         23.3         17.2           Central Region         8.6         31.0         23.1           Eastern Region         8.5         23.0         16.8           Volta Region         8.5         21.3	Upper East Region	107.1	185.4	147.3	
Month-on-month inflation rate (%)           Western Region         5.6         2.4         3.6           Central Region         5.7         1.8         3.2           Greater Accra Region         5.9         7.3         6.8           Eastern Region         6.3         2.3         3.8           Volta Region         6.4         2.2         3.9           Ashanti Region         6.0         3.4         4.1           Brong Ahafo Region         5.4         3.7         4.3           Northern Region         4.7         2.3         3.2           Upper East Region         4.9         3.3         3.9           Upper West Region         4.8         1.8         2.8           NATIONAL         5.8         4.0         4.6           Year-on-year inflation rate (%)           Western Region         8.5         23.3         17.2           Central Region         7.8         19.9         15.2           Greater Accra Region         8.6         31.0         23.1           Eastern Region         8.5         23.0         16.8           Volta Region         8.5         21.3         15.7           As	Upper West Region	120.5	165.5	146.7	
Western Region         5.6         2.4         3.6           Central Region         5.7         1.8         3.2           Greater Accra Region         5.9         7.3         6.8           Eastern Region         6.3         2.3         3.8           Volta Region         6.4         2.2         3.9           Ashanti Region         6.0         3.4         4.1           Brong Ahafo Region         5.4         3.7         4.3           Northern Region         4.7         2.3         3.2           Upper East Region         4.9         3.3         3.9           Upper West Region         4.8         1.8         2.8           NATIONAL         5.8         4.0         4.6           Year-on-year inflation rate (%)           Year-on-year inflation rate (%)           Year-on-year inflation rate (%)           Western Region         8.5         23.3         17.2           Central Region         7.8         19.9         15.2           Greater Accra Region         8.6         31.0         23.1           Eastern Region         8.5         23.0         16.8           Volta Region         7.7	NATIONAL	130.4	197.4	168.0	
Central Region       5.7       1.8       3.2         Greater Accra Region       5.9       7.3       6.8         Eastern Region       6.3       2.3       3.8         Volta Region       6.4       2.2       3.9         Ashanti Region       6.0       3.4       4.1         Brong Ahafo Region       5.4       3.7       4.3         Northern Region       4.7       2.3       3.2         Upper East Region       4.9       3.3       3.9         Upper West Region       4.8       1.8       2.8         Year-on-year inflation rate (%)         Year-on-year inflation rate (%)         Western Region       8.5       23.3       17.2         Central Region       8.6       31.0       23.1         Eastern Region       8.6       31.0       23.1         Eastern Region       8.5       23.0       16.8         Volta Region       8.5       21.3       15.7         Ashanti Region       7.7       25.3       19.9         Brong Ahafo Region       8.5       26.0       18.6         Upper East Region       2.2       22.1       14.1	Month-on-month	inflation rate (	%)		
Greater Accra Region       5.9       7.3       6.8         Eastern Region       6.3       2.3       3.8         Volta Region       6.4       2.2       3.9         Ashanti Region       6.0       3.4       4.1         Brong Ahafo Region       5.4       3.7       4.3         Northern Region       4.7       2.3       3.2         Upper East Region       4.9       3.3       3.9         Upper West Region       4.8       1.8       2.8         NATIONAL       5.8       4.0       4.6         Year-on-year inflation rate (%)         Western Region       8.5       23.3       17.2         Central Region       7.8       19.9       15.2         Greater Accra Region       8.6       31.0       23.1         Eastern Region       8.5       23.0       16.8         Volta Region       8.5       21.3       15.7         Ashanti Region       7.7       25.3       19.9         Brong Ahafo Region       8.3       25.7       19.0         Northern Region       8.5       26.0       18.6         Upper East Region       2.2       22.1	Western Region	5.6	2.4	3.6	
Eastern Region       6.3       2.3       3.8         Volta Region       6.4       2.2       3.9         Ashanti Region       6.0       3.4       4.1         Brong Ahafo Region       5.4       3.7       4.3         Northern Region       4.7       2.3       3.2         Upper East Region       4.9       3.3       3.9         Upper West Region       4.8       1.8       2.8         NATIONAL       5.8       4.0       4.6         Year-on-year inflation rate (%)         Western Region       8.5       23.3       17.2         Central Region       7.8       19.9       15.2         Greater Accra Region       8.6       31.0       23.1         Eastern Region       8.5       23.0       16.8         Volta Region       8.5       21.3       15.7         Ashanti Region       7.7       25.3       19.9         Brong Ahafo Region       8.3       25.7       19.0         Northern Region       8.5       26.0       18.6         Upper East Region       2.2       22.1       14.1         Upper West Region       7.0       23.0	Central Region	5.7	1.8	3.2	
Volta Region         6.4         2.2         3.9           Ashanti Region         6.0         3.4         4.1           Brong Ahafo Region         5.4         3.7         4.3           Northern Region         4.7         2.3         3.2           Upper East Region         4.9         3.3         3.9           Upper West Region         4.8         1.8         2.8           NATIONAL         5.8         4.0         4.6           Year-on-year inflation rate (%)           Western Region         8.5         23.3         17.2           Central Region         7.8         19.9         15.2           Greater Accra Region         8.6         31.0         23.1           Eastern Region         8.5         23.0         16.8           Volta Region         8.5         21.3         15.7           Ashanti Region         7.7         25.3         19.9           Brong Ahafo Region         8.3         25.7         19.0           Northern Region         8.5         26.0         18.6           Upper East Region         2.2         22.1         14.1           Upper West Region         7.0         23.0 </td <td>Greater Accra Region</td> <td>5.9</td> <td>7.3</td> <td>6.8</td>	Greater Accra Region	5.9	7.3	6.8	
Ashanti Region 6.0 3.4 4.1 Brong Ahafo Region 5.4 3.7 4.3 Northern Region 4.7 2.3 3.2 Upper East Region 4.9 3.3 3.9 Upper West Region 4.8 1.8 2.8 NATIONAL 5.8 4.0 4.6  Year-on-year inflation rate (%)  Western Region 7.8 19.9 15.2 Greater Accra Region 8.6 31.0 23.1 Eastern Region 8.5 23.0 16.8 Volta Region 8.5 21.3 15.7 Ashanti Region 7.7 25.3 19.9 Brong Ahafo Region 8.3 25.7 19.0 Northern Region 8.5 26.0 18.6 Upper East Region 2.2 22.1 14.1 Upper West Region 7.0 23.0 16.9	Eastern Region	6.3	2.3	3.8	
Brong Ahafo Region         5.4         3.7         4.3           Northern Region         4.7         2.3         3.2           Upper East Region         4.9         3.3         3.9           Upper West Region         4.8         1.8         2.8           NATIONAL         5.8         4.0         4.6           Year-on-year inflation rate (%)           Western Region         8.5         23.3         17.2           Central Region         7.8         19.9         15.2           Greater Accra Region         8.6         31.0         23.1           Eastern Region         8.5         23.0         16.8           Volta Region         8.5         21.3         15.7           Ashanti Region         7.7         25.3         19.9           Brong Ahafo Region         8.3         25.7         19.0           Northern Region         8.5         26.0         18.6           Upper East Region         2.2         22.1         14.1           Upper West Region         7.0         23.0         16.9	Volta Region	6.4	2.2	3.9	
Northern Region         4.7         2.3         3.2           Upper East Region         4.9         3.3         3.9           Upper West Region         4.8         1.8         2.8           NATIONAL         5.8         4.0         4.6           Year-on-year inflation rate (%)           Western Region         8.5         23.3         17.2           Central Region         7.8         19.9         15.2           Greater Accra Region         8.6         31.0         23.1           Eastern Region         8.5         23.0         16.8           Volta Region         8.5         21.3         15.7           Ashanti Region         7.7         25.3         19.9           Brong Ahafo Region         8.3         25.7         19.0           Northern Region         8.5         26.0         18.6           Upper East Region         2.2         22.1         14.1           Upper West Region         7.0         23.0         16.9	Ashanti Region	6.0	3.4	4.1	
Upper East Region         4.9         3.3         3.9           Upper West Region         4.8         1.8         2.8           NATIONAL         5.8         4.0         4.6           Year-on-year inflation rate (%)           Western Region         8.5         23.3         17.2           Central Region         7.8         19.9         15.2           Greater Accra Region         8.6         31.0         23.1           Eastern Region         8.5         23.0         16.8           Volta Region         8.5         21.3         15.7           Ashanti Region         7.7         25.3         19.9           Brong Ahafo Region         8.3         25.7         19.0           Northern Region         8.5         26.0         18.6           Upper East Region         2.2         22.1         14.1           Upper West Region         7.0         23.0         16.9	Brong Ahafo Region	5.4	3.7	4.3	
Upper West Region         4.8         1.8         2.8           NATIONAL         5.8         4.0         4.6           Year-on-year inflation rate (%)           Western Region         8.5         23.3         17.2           Central Region         7.8         19.9         15.2           Greater Accra Region         8.6         31.0         23.1           Eastern Region         8.5         23.0         16.8           Volta Region         8.5         21.3         15.7           Ashanti Region         7.7         25.3         19.9           Brong Ahafo Region         8.3         25.7         19.0           Northern Region         8.5         26.0         18.6           Upper East Region         2.2         22.1         14.1           Upper West Region         7.0         23.0         16.9	Northern Region	4.7	2.3	3.2	
NATIONAL         5.8         4.0         4.6           Year-on-year inflation rate (%)           Western Region         8.5         23.3         17.2           Central Region         7.8         19.9         15.2           Greater Accra Region         8.6         31.0         23.1           Eastern Region         8.5         23.0         16.8           Volta Region         8.5         21.3         15.7           Ashanti Region         7.7         25.3         19.9           Brong Ahafo Region         8.3         25.7         19.0           Northern Region         8.5         26.0         18.6           Upper East Region         2.2         22.1         14.1           Upper West Region         7.0         23.0         16.9	Upper East Region	4.9	3.3	3.9	
Year-on-year inflation rate (%)         Western Region       8.5       23.3       17.2         Central Region       7.8       19.9       15.2         Greater Accra Region       8.6       31.0       23.1         Eastern Region       8.5       23.0       16.8         Volta Region       8.5       21.3       15.7         Ashanti Region       7.7       25.3       19.9         Brong Ahafo Region       8.3       25.7       19.0         Northern Region       8.5       26.0       18.6         Upper East Region       2.2       22.1       14.1         Upper West Region       7.0       23.0       16.9	Upper West Region	4.8	1.8	2.8	
Western Region       8.5       23.3       17.2         Central Region       7.8       19.9       15.2         Greater Accra Region       8.6       31.0       23.1         Eastern Region       8.5       23.0       16.8         Volta Region       8.5       21.3       15.7         Ashanti Region       7.7       25.3       19.9         Brong Ahafo Region       8.3       25.7       19.0         Northern Region       8.5       26.0       18.6         Upper East Region       2.2       22.1       14.1         Upper West Region       7.0       23.0       16.9	NATIONAL	5.8	4.0	4.6	
Central Region       7.8       19.9       15.2         Greater Accra Region       8.6       31.0       23.1         Eastern Region       8.5       23.0       16.8         Volta Region       8.5       21.3       15.7         Ashanti Region       7.7       25.3       19.9         Brong Ahafo Region       8.3       25.7       19.0         Northern Region       8.5       26.0       18.6         Upper East Region       2.2       22.1       14.1         Upper West Region       7.0       23.0       16.9	Year-on-year inflation rate (%)				
Greater Accra Region       8.6       31.0       23.1         Eastern Region       8.5       23.0       16.8         Volta Region       8.5       21.3       15.7         Ashanti Region       7.7       25.3       19.9         Brong Ahafo Region       8.3       25.7       19.0         Northern Region       8.5       26.0       18.6         Upper East Region       2.2       22.1       14.1         Upper West Region       7.0       23.0       16.9	Western Region	8.5	23.3	17.2	
Eastern Region       8.5       23.0       16.8         Volta Region       8.5       21.3       15.7         Ashanti Region       7.7       25.3       19.9         Brong Ahafo Region       8.3       25.7       19.0         Northern Region       8.5       26.0       18.6         Upper East Region       2.2       22.1       14.1         Upper West Region       7.0       23.0       16.9	Central Region	7.8	19.9	15.2	
Volta Region       8.5       21.3       15.7         Ashanti Region       7.7       25.3       19.9         Brong Ahafo Region       8.3       25.7       19.0         Northern Region       8.5       26.0       18.6         Upper East Region       2.2       22.1       14.1         Upper West Region       7.0       23.0       16.9	Greater Accra Region	8.6	31.0	23.1	
Ashanti Region       7.7       25.3       19.9         Brong Ahafo Region       8.3       25.7       19.0         Northern Region       8.5       26.0       18.6         Upper East Region       2.2       22.1       14.1         Upper West Region       7.0       23.0       16.9	Eastern Region	8.5	23.0	16.8	
Brong Ahafo Region       8.3       25.7       19.0         Northern Region       8.5       26.0       18.6         Upper East Region       2.2       22.1       14.1         Upper West Region       7.0       23.0       16.9	Volta Region	8.5	21.3	15.7	
Northern Region       8.5       26.0       18.6         Upper East Region       2.2       22.1       14.1         Upper West Region       7.0       23.0       16.9	Ashanti Region	7.7	25.3	19.9	
Upper East Region       2.2       22.1       14.1         Upper West Region       7.0       23.0       16.9	Brong Ahafo Region	8.3	25.7	19.0	
Upper West Region         7.0         23.0         16.9	Northern Region	8.5	26.0	18.6	
	Upper East Region	2.2	22.1	14.1	
NATIONAL 8.2 25.5 19.0	Upper West Region	7.0	23.0	16.9	
	NATIONAL	8.2	25.5	19.0	